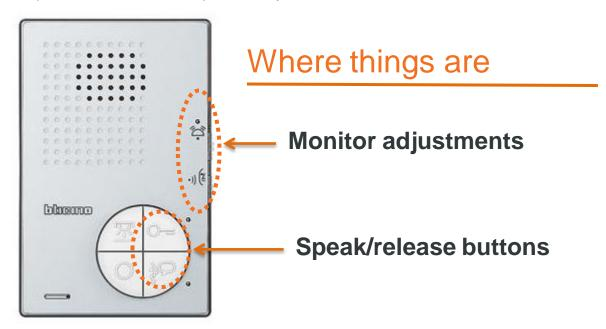
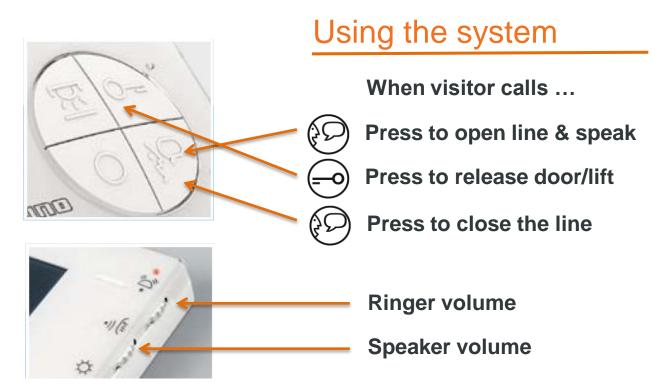


Using your handsfree intercom monitor

When your unit is called, the monitor bell will sound and LED light glow. On pressing the Speak button, you can talk with the visitor. Pressing the Open button will unlock the front door (and lift if required) for a short period while the visitor makes their way to your unit. Press Speak button to hang up.

Do not wash or paint. Clean with a damp cloth only.





For service, please contact your building manager or agent.

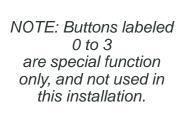




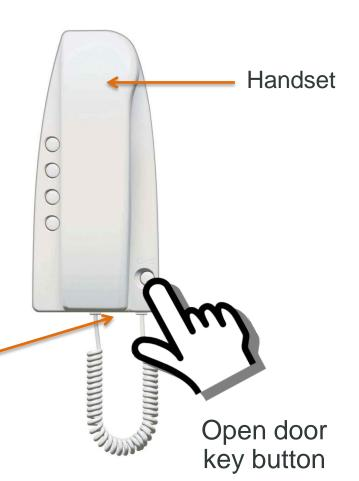
Using your intercom

When your unit is called, the handset bell will sound. On picking up the handset, the sound from the doorstation will be heard. Pressing the key button will unlock the front door for a short period while the visitor makes their way to your unit.

How to use your handset



Ring volume switch Adjustable to 3 levels



TAKE CARE

- always place handset back firmly but carefully
 - do not wash the handset
 - · wipe with a clean cloth

Proudly installed and supported by Bells Access Control Services



FOR SUPPORT
Contact your estate agent or strata
manager for further details